

Type:	Date:
Job Name: _	
Contractor:	
Catalog No.:	
Notes:	


## AWC-LWP4 Series - 30W

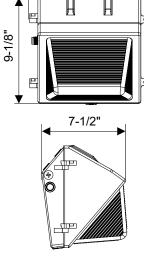
### Descriptions

The AWC-LWP4 LED WALL PACK Lights - Adjustable CCT & Wattage version can help reduce the SKU and are ideal for commercial areas such as retail centers, loading docks, or warehouses. With keeping the same classic looking, customers now can easily adjust the CCT and Wattage in field through built-in Knobs inside the fixture. Also with factory pre-installed photocell, the same fixture can meet different requirements. UL listed for Wet Locations. DLC 5.1 Listed.

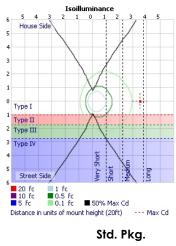
#### **General Specifications**

	Spec	AWC-LWP4-30W-P
Electrical	Input Voltage	120~277V
	Wattage Range	15W/20W/25W/30W
	Power Factor	> 0.9
Light Output	Lumens Range	1935lm/2580lm/3225lm/3824Im
	Efficacy	129 lm/W
	CRI	70+
	Color Temp. Range	3000K/4000K/5000K/5700K
	BUG	B1-U3-G2
	Distribution Type	TYPE IV
	Equivalent	70W/100W/150W
Physical	Housing	ADC12 Die Cast Aluminum
	Finish	UV Resistant Bronze Powder Coat Finish
	Lens Material	Prismatic borosilicate molded lens with
	Lens Material	weatherproof gasket
	Ambient Operating Temp	-40°C / -40°F to 40°C / 104°F
	Mount	Wall Mount
Other	Certification	cULus E335594; DLC 5.1
	DLC Product ID	PRZB2U59
▶ Lifespan: <b>50,000 hrs</b>		UL listed for Wet Location
▶Beam Angle: <b>118</b> °		▶ Features:





#### **Photometrics**



Item No.

AWC-LWP4-30W-P

Dimmable: 0-10V

• Warranty: 5 Year Limited Warranty

LED ADJUSTABLE WATTAGE & CCT WALLPACK 15W~30W 120V~277V BRONZE

- Adjustable Color Temperature

PHILIPS

Q

LM79

LUMILEDS

- Adjustable Wattage

PREMIUM

- Pre-installed Photocell

**IP65** 

RóHS



(UL)

CERTIFIED

Description





4



Type:	Date:
Job Name:	
Contractor:	
Catalog No.:	
Notes:	

## AWC-LWP4 Series - 80W

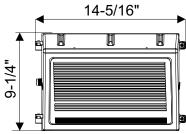
### **Descriptions**

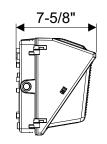
The AWC-LWP4 LED WALL PACK Lights - Adjustable CCT & Wattage version can help reduce the SKU and are ideal for commercial areas such as retail centers, loading docks, or warehouses. With keeping the same classic looking, customers now can easily adjust the CCT and Wattage in field through built-in Knobs inside the fixture. Also with factory pre-installed photocell, the same fixture can meet different requirements. UL listed for Wet Locations. DLC 5.1 Listed.

### **General Specifications**

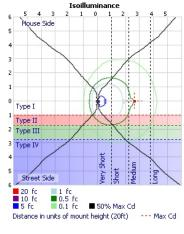
	•	
	Spec	AWC-LWP4-80W-P
Electrical	Input Voltage	120~277V
	Wattage Range	20W/40W/60W/80W
	Power Factor	> 0.9
Light Output	Lumens Range	2700lm/5400lm/8100lm/10502Im
	Efficacy	135 lm/W
	CRI	70+
	Color Temp. Range	3000K/4000K/5000K/5700K
	BUG	B3-U4-G4
	Distribution Type	TYPE IV
	Equivalent	70W/150W/250W
Physical	Housing	ADC12 Die Cast Aluminum
	Finish	UV Resistant Bronze Powder Coat Finish
	Lens Material	Prismatic borosilicate molded lens with
	Lens Material	weatherproof gasket
	Ambient Operating Temp	-40°C / -40°F to 40°C / 104°F
	Mount	Wall Mount
Other	Certification	cULus E335594; DLC 5.1
	DLC Product ID	PGB8Z0L5
▶ Lifespan: <b>50,000 hrs</b>		UL listed for Wet Location
▶ Beam Angle: <b>116</b> °		▶ Features:

# **Dimensions**





## **Photometrics**



Std. Pkg.

1

AWC-LWP4-80W-P

Warranty: 5 Year Limited Warranty

LED ADJUSTABLE WATTAGE & CCT WALLPACK 20W~80W 120V~277V BRONZE

PHILIPS

Q

LM79

LUMILEDS

- Adjustable Color Temperature

- Adjustable Wattage

PREMIUM

- Pre-installed Photocell

**IP65** 

RóHS



Item No.

Dimmable: 0-10V

(UL)

CERTIFIED

Description

