12V Landscape Lighting Quick Reference






12V Landscape Lighting Quick Reference















B700C Series



B701C Series





B70H-LED



7110C Series

B60H-LED



7112C Series















7121C Series

7122C Series

S710C Series

S711C Series

S710H-LED









S712C Series

S713C Series


S712H-LED-12V

7210C Series



12V Landscape Lighting Quick Reference







TR-3HT

PC-1ST

TRT-300-BK

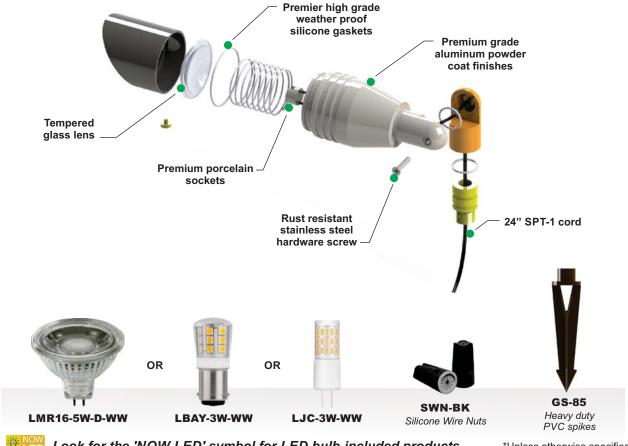
TRT-75-SS







All Landscape Fixtures Include:



Look for the 'NOW LED' symbol for LED bulb-included products

*Unless otherwise specified

Extensive Variety of Fixture Constructions



- MR16, MR11, JC Bi-Pin & Bayonet 3000K LED bulbs INCLUDED. MR8 Halogen lamp INCLUDED
- PAR36 and other lamps NOT INCLUDED

LED 5000K or Halogen bulb available upon request

Disclaimer: Shape, Design, and Finish may change without prior notice



Brass Finishes



Aluminum Finishes





12V Directional Lights 11

🖁 🌃 B150SH

PRODUCT FEATURES

- ▶ Solid Brass
- ▶ 12 Volts
- MR16 5W 3000K (WW) LED Bulb Included (35W Max.)
- Convex Tempered Glass Lens
 Adjustable Key Knuckle
 GS-85 PVC Spike

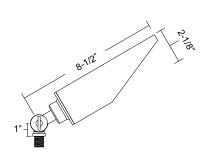
- ▶ Silicone Wire Nuts

FINISH



ARB





№ B151

PRODUCT FEATURES

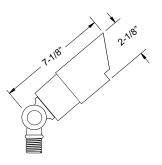
- ▶ Solid Brass
- ▶ 12 Volts
- MR16 5W 3000K (WW) LED Bulb Included (35W Max.)
- ➤ Tempered Glass Lens ➤ GS-85 PVC Spike
- ▶ Silicone Wire Nuts

FINISH



ARB







PRODUCT FEATURES

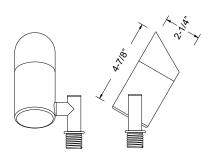
- ▶ Solid Brass
- ▶ 12 Volts
- MR16 5W 3000K (WW) LED Bulb Included (35W Max.)
- ▶ Tempered Glass Lens
- GS-85 PVC Spike
- ▶ Silicone Wire Nuts

FINISH



ARB









PRODUCT FEATURES

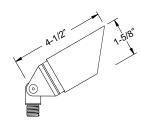
- ▶ Solid Brass
- ▶ 12 Volts
- MR11 3W 3000K (WW) LED Bulb Included (35W Max.)
- ▶ Tempered Glass Lens
- GS-85 PVC Spike
- ▶ Silicone Wire Nuts

FINISH











PRODUCT FEATURES

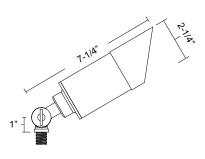
- ▶ Solid Brass
- ▶ 12 Volts
- MR16 5W 3000K (WW) LED Bulb Included (35W Max.)
- ▶ Tempered Glass Lens
- ► Adjustable Key Knuckle ► GS-85 PVC Spike
- ▶ Silicone Wire Nuts

FINISH



ARB







PRODUCT FEATURES

- ▶ Solid Brass
- ▶ 12 Volts
- ▶ MR16 5W 3000K (WW) LED Bulb Included (35W Max.)
- ▶ Tempered Glass Lens
- ▶ Adjustable Key Knuckle
- GS-85 PVC Spike
- ▶ Silicone Wire Nuts

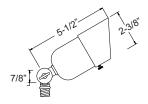
FINISHES













PRODUCT FEATURES

- Cast Brass
- ▶ 12 Volts
- MR16 5W 3000K (WW) LED Bulb Included (35W Max.)
- Convex Tempered Glass Lens
 GS-85 PVC Spike
- ▶ Silicone Wire Nuts

FINISHES



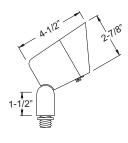












♥ ■ SS126

PRODUCT FEATURES

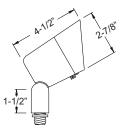
- ▶ Stainless Steel
- ▶ 12 Volts
- MR16 5W 3000K (WW) LED Bulb Included (35W Max.)
- Convex Tempered Glass Lens
 GS-85 PVC Spike
- ▶ Silicone Wire Nuts

FINISH



SS





§ S126

PRODUCT FEATURES

- Cast Aluminum
- ▶ 12 Volts
- MR16 5W 3000K (WW) LED Bulb Included (35W Max.)
- ▶ Convex Tempered Glass Lens
- ▶ GS-85 PVC Spike
- ▶ Silicone Wire Nuts

POWDER COATED FINISHES





BR



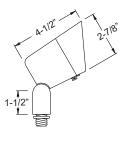
RU











14 12V Directional Lights



PRODUCT FEATURES

- ▶ Cast Brass
- ▶ 12 Volts
- MR16 5W 3000K (WW) LED Bulb Included (35W Max.)
- ▶ Convex Tempered Glass Lens
- Adjustable Key Knuckle
- ▶ GS-85 PVC Spike
- ▶ Silicone Wire Nuts

FINISHES



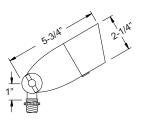














PRODUCT FEATURES

- ► Cast Aluminum
- ▶ 12 Volts
- MR16 5W 3000K (WW) LED Bulb Included (35W Max.)
- ▶ Tempered Glass Lens
- GS-85 PVC Spike
- ▶ Silicone Wire Nuts

POWDER COATED FINISHES

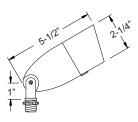














1081

PRODUCT FEATURES

- ▶ Cast Aluminum
- ▶ 12 Volts
- MR16 5W 3000K (WW) LED Bulb Included (35W Max.)
- ▶ Slip-On Cap with Tempered
- Glass Lens ▶ Adjustable Key Knuckle
- GS-85 PVC Spike
- ▶ Silicone Wire Nuts

POWDER COATED FINISHES



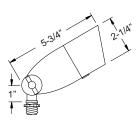


















12V Directional Lights 15

PRODUCT FEATURES

- ▶ Cast Aluminum
- ▶ 12 Volts
- MR16 5W 3000K (WW) LED Bulb Included (35W Max.)
- ▶ Spring-Mounted Lamp Positioned Behind Lens
- Convex Tempered Glass Lens
- ▶ GS-85 PVC Spike
- ▶ Silicone Wire Nuts

POWDER COATED FINISHES



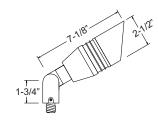












🚏 🛗 S131

PRODUCT FEATURES

- ► Cast Aluminum
- ▶ 12 Volts
- MR16 5W 3000K (WW) LED Bulb Included (35W Max.)
- ▶ Convex Tempered Glass Lens
- ▶ Spring-Mounted Directional Hood
- Adjustable Key Knuckle
- GS-85 PVC Spike
- ▶ Silicone Wire Nuts

POWDER COATED FINISHES





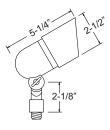












\$130

PRODUCT FEATURES

- ▶ Cast Aluminum
- ▶ 12 Volts
- MR16 5W 3000K (WW) LED Bulb Included (35W Max.)
- Convex Tempered Glass Lens
- Adjustable Key Knuckle
- GS-85 PVC Spike
- ▶ Silicone Wire Nuts

POWDER COATED FINISHES









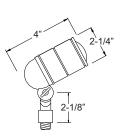








Bronze



*1051

PRODUCT FEATURES

- ▶ Cast Aluminum
- ▶ 12 Volts
- MR16 5W 3000K (WW) LED Bulb Included (35W Max.)
- ▶ Tempered Glass Lens
- GS-85 PVC Spike
- ▶ Silicone Wire Nuts

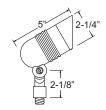
POWDER COATED FINISHES















_andscape Lighting

1021

PRODUCT FEATURES

- Cast Aluminum
- ▶ 12 Volts
- MR16 5W 3000K (WW) LED Bulb Included (35W Max.)
- ▶ Tempered Glass Lens
- ▶ Adustable Key Knuckle
- ▶ GS-85 PVC Spike
- ▶ Silicone Wire Nuts

POWDER COATED FINISHES



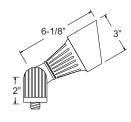














PRODUCT FEATURES

- ▶ Cast Aluminum
- ▶ 12 Volts
- MR16 5W 3000K (WW) LED Bulb Included (35W Max.)
- ▶ Tempered Glass Lens
- ▶ GS-85 PVC Spike
- ▶ Silicone Wire Nuts

POWDER COATED FINISHES

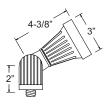












FG1021

PRODUCT FEATURES

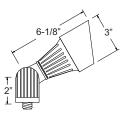
- ▶ Composite
- ▶ 12 Volts
- MR16 5W 3000K (WW) LED Bulb Included (35W Max.)
- ▶ Tempered Glass Lens
- GS-85 PVC Spike
- ▶ Silicone Wire Nuts

FINISHES









🚰 FG1020

PRODUCT FEATURES

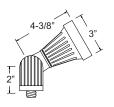
- ▶ Composite
- ▶ 12 Volts
- MR16 5W 3000K (WW) LED Bulb Included (35W Max.)
- ▶ Tempered Glass Lens
- GS-85 PVC Spike
- ▶ Silicone Wire Nuts

FINISH



вк









PRODUCT FEATURES

- ▶ Cast Brass
- ▶ 12 Volts
- JC Bi-Pin 3W 3000K (WW) LED Bulb Included (50W Max.)
- ▶ Tempered Glass Lens
- Adjustable Key Knuckle
- GS-85 PVC Spike
- ▶ Silicone Wire Nuts

FINISHES











PRODUCT FEATURES

- ▶ Cast Aluminum
- ▶ 12 Volts
- JC Bi-Pin 3W 3000K (WW) LED Bulb Included (50W Max.)
- ▶ Tempered Glass Lens
- GS-85 PVC Spike
- Silicone Wire Nuts

POWDER COATED FINISHES









PRODUCT FEATURES

- ▶ Cast Brass
- MR11 3W 3000K (WW) LED Bulb Included (35W Max.)
- ▶ Tempered Glass Lens
- ▶ Adjustable Key Knuckle
- GS-85 PVC Spike
- ▶ Silicone Wire Nuts

FINISHES







*B105

PRODUCT FEATURES

- ▶ Cast Brass
- ▶ 12 Volts
- ▶ MR8 10W Lamp Included (20W Max.)
- ▶ Tempered Glass Lens
- Adjustable Key Knuckle
- GS-85 PVC Spike
- ▶ Silicone Wire Nuts

FINISHES



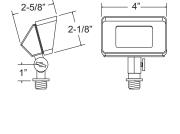




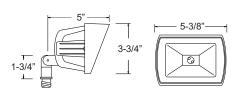




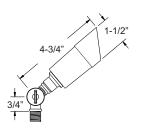






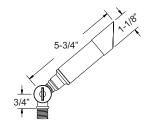


















PRODUCT FEATURES

- ▶ Cast Aluminum
- ▶ 12 Volts
- ▶ Bayonet 3W 3000K (WW) LED Bulb Included (20W Max.)
- ▶ 2-Tier
- ► Frosted Glass Lens Only ► GS-85 PVC Spike
- ▶ Silicone Wire Nuts

POWDER COATED FINISHES

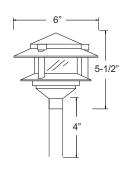












P L2030B

PRODUCT FEATURES

- ▶ Cast Aluminum
- ▶ 12 Volts
- ▶ Bayonet 3W 3000K (WW) LED Bulb Included (50W Max.)
- ▶ 3-Tier
- ▶ Frosted Glass Lens Standard, Clear Lens by Request
- ▶ GS-85 Spike
- ▶ Silicone Wire Nuts

POWDER COATED FINISHES









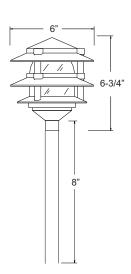


Also Available in 120 Volts: 2033 on Page I38

Replacement Glass (PG-3 & PG-3-F) available on Page I36











*2040

PRODUCT FEATURES

- ▶ Cast Aluminum
- ▶ 12 Volts
- ▶ JC Bi-Pin 20W Lamp Included (50W Max.)
- ▶ 4-Tier
- ▶ Frosted Glass Lens Standard, Clear Lens by Request
- GS-85 PVC Spike
- ▶ Silicone Wire Nuts

POWDER COATED FINISHES







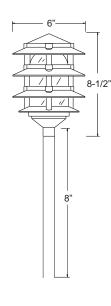


VG

Also Available in 120 Volts: 2044 on Page I38

Replacement Glass (PG-4 & PG-4-F) available on Page I36







PRODUCT FEATURES

- ▶ Cast Aluminum
- ▶ 12 Volts
- ▶ Bayonet 3W 3000K (WW) LED Bulb Included (50W Max.)
- ▶ Frosted Glass Lens Standard, Clear Lens by Request
- GS-85 PVC Spike
- ▶ Silicone Wire Nuts

POWDER COATED FINISHES







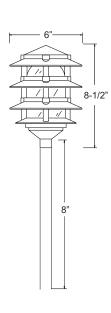




Also Available in 120 Volts: 2044 on Page I38

Replacement Glass (PG-4 & PG-4-F) available on Page I36









B180 Series

PRODUCT FEATURES

- ▶ Solid Brass
- ▶ 12 Volts
- ▶ JC Bi-Pin 3W 3000K (WW) LED Bulb Included (20W Max.)
- ► GS-10 Super Spike ► Silicone Wire Nuts

ORDERING GUIDE


Sample Cat. No.:

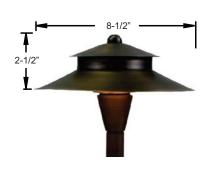
- 1. Stem: **B18S-AB**
- 2. Lamp Shade Style: B182C-AB

Order stem & shade separately































🗑 🌃 B224

PRODUCT FEATURES

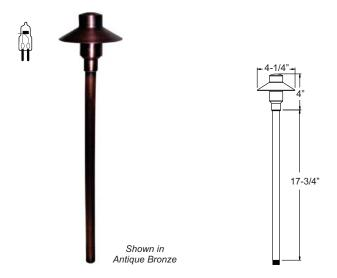
- ▶ Solid Brass
- ▶ 12 Volts
- JC Bi-Pin 3W 3000K (WW) LED Bulb Included (20W Max.)
- ▶ Polycarbonate Lens
- ▶ GS-10 Super Spike
- ▶ Silicone Wire Nuts

FINISHES











PRODUCT FEATURES

- ▶ Solid Brass
- ▶ 12 Volts
- JC Bi-Pin 3W 3000K (WW) LED Bulb Included (20W Max.)
- ▶ Polycarbonate Lens
- ▶ GS-10 Super Spike
- ▶ Silicone Wire Nuts

FINISHES

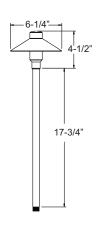












§ S215

PRODUCT FEATURES

- ▶ Cast Aluminum
- ▶ 12 Volts
- Bayonet 3W 3000K (WW) LED Bulb Included (26W Max.)
- ▶ GS-10 Super Spike
- ▶ Silicone Wire Nuts

POWDER COATED FINISHES



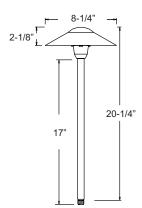
















§ S219

PRODUCT FEATURES

- ▶ Cast Aluminum
- JC Bi-Pin 3W 3000K (WW) LED Bulb Included (26W Max.)
- ▶ GS-10 Super Spike
- ▶ Silicone Wire Nuts

POWDER COATED FINISHES

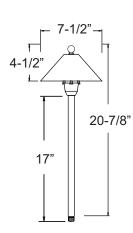














PRODUCT FEATURES

- ▶ Cast Aluminum
- ▶ 12 Volts
- JC Bi-Pin 3W 3000K (WW) LED Bulb Included (20W Max.)
- ▶ Twist-Off Shade for Easy Relamping
- ▶ GS-10 Super Spike
- ▶ Silicone Wire Nuts

POWDER COATED FINISHES



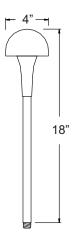














PRODUCT FEATURES

- ▶ Cast Aluminum
- ▶ 12 Volts
- JC Bi-Pin 3W 3000K (WW) LED Bulb Included (20W Max.)
- ▶ Twist-Off Shade for Easy Relamping
- ▶ GS-10 Super Spike
- ▶ Silicone Wire Nuts

POWDER COATED FINISHES

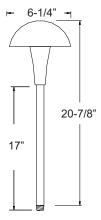
















🖁 🎁 S121P

PRODUCT FEATURES

- ▶ Cast Aluminum
- ▶ 12 Volts
- MR16 5W 3000K (WW) LED Bulb Included (35W Max.)
- ▶ Spring-Mounted Lamp
- Positioned Behind Lens
- ▶ Convex Tempered Glass Lens
- GS-10 Super Spike
- ▶ Silicone Wire Nuts

POWDER COATED FINISHES









PRODUCT FEATURES

- ▶ Solid Brass
- ▶ 12 Volts
- JC Bi-Pin 3W 3000K (WW) LED Bulb Included (20W Max.)
- ▶ GS-10 Super Spike
- ▶ Silicone Wire Nuts

FINISH



ARB



PRODUCT FEATURES

- ▶ Solid Copper
- ▶ 12 Volts
- JC Bi-Pin 3W 3000K (WW) LED Bulb Included (20W Max.)
- ▶ GS-10 Super Spike
- Silicone Wire Nuts

FINISH



Natural Copper Polished



PRODUCT FEATURES

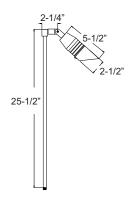
- ▶ Solid Brass
- ▶ 12 Volts
- ▶ Bayonet 3W 3000K (WW) LED Bulb Included (26W Max.)
- ▶ GS-10 Super Spike
- ▶ Silicone Wire Nuts

FINISH

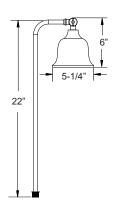




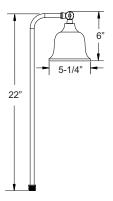




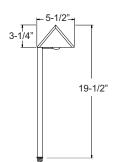
















🖁 🌃 *B104

PRODUCT FEATURES

- ▶ Solid Brass
- ▶ 12 Volts
- ▶ Bayonet 3W 3000K (WW) LED Bulb Included (26W Max.)
- ▶ GS-10 Super Spike
- ▶ Silicone Wire Nuts

FINISHES









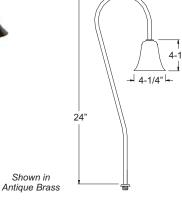


BPS04

PRODUCT FEATURES

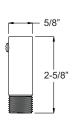
- ▶ Brass Path Light Stem Support
- Fits 1/2" Threads







BPS04



♥ ■ S220

PRODUCT FEATURES

- ▶ Cast Aluminum
- ▶ 12 Volts
- ▶ Bayonet 3W 3000K (WW) LED Bulb Included (26W Max.)
- ▶ GS-10 Super Spike
- Silicone Wire Nuts

POWDER COATED FINISHES





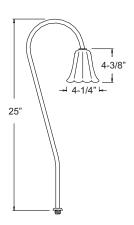








Shown in





PRODUCT FEATURES

- ▶ Cast Aluminum
- ▶ 12 Volts
- ▶ Bayonet 3W 3000K (WW) LED Bulb Included (26W Max.)
- ▶ GS-10 Super Spike
- ▶ Silicone Wire Nuts

POWDER COATED FINISHES

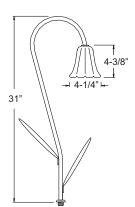
















Shown in Bronze

B5010 Series

PRODUCT FEATURES

- Cast Brass
- ▶ 12 Volts
- MR16 5W 3000K (WW) LED Bulb Included (35W Max.)
- ▶ Tempered Glass Lens
- ▶ 1 Hole on the Bottom with 24" SJT Cord

FINISH





PRODUCT FEATURES

- SS5010 Series: Cast Grade 304 Stainless Steel
- SS5010M Series: Cast Marine Grade 316 Stainless Steel
- ▶ 12 Volts
- MR16 5W 3000K (WW) LED Bulb Included (35W Max.)
- ▶ Tempered Glass Lens
- ▶ 1 Hole on the Bottom with 24" SJT Cord

FINISHES



Natural Stainless Steel SS5010 Series



Premium Stainless Steel SS5010M Series



B5010



*B5011



B5012



SS5010 SS5010M





*SS5011 *SS5011M





*SS5012 *SS5012M




MOUNTING OPTIONS



To receive the Well Light preinstalled in an adjustable Sleeve, add "AP" to the end of the item #.

SS5010AP



50PK

Shown in B5010-50PK

To receive the Fixture with a Slip-On PVC Spike, add "50PK" to the end of the item #.





5010 Series



PRODUCT FEATURES

- Cast Aluminum
- ▶ 12 Volts
- **▶** 5010, 5012, & 5011: MR16 5W 3000K (WW) LED Bulb Included (35W Max.)
- ▶ 5013·
- JC Bi-Pin 3W 3000K (WW) LED Bulb Included (35W Max.)
- ▶ Tempered Glass Lens
- ▶ 1 Hole on the Bottom with 24" SJT Cord

POWDER COATED FINISHES

















5011







5013



FG5010 Series

PRODUCT FEATURES

- ▶ Composite
- ▶ 12 Volts
- ▶ MR16 5W 3000K (WW) LED Bulb Included (20W Max.)
- ▶ Tempered Glass Lens
- ▶ 1 Hole on the Bottom with 24" SJT Cord

FINISHES







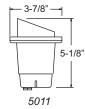


FG5010



FG5012









MOUNTING OPTIONS



5010-BRACKET

- ▶ Black Finish
- ▶ Compatible with 5010 Series Well Lights





Shown in SS5010AP

To receive the Well Light preinstalled in an adjustable Sleeve, add "AP" to the end of the item #.

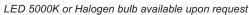


50PK

Shown in B5010-50PK

To receive the Fixture with a Slip-On PVC Spike, add "50PK" to the end of the item #.





5110 Series

PRODUCT FEATURES

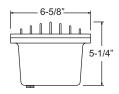
- Cast Aluminum
- ▶ 12 Volts
- ▶ PAR36 Lamp Not Included (50W Max.) LED Bulb Compatible
- ▶ Tempered Glass Lens
- ▶ 1 Hole on the Bottom with 24" SJT Cord

POWDER COATED FINISH



вк





FG5110

PRODUCT FEATURES

- ▶ Fiberglass
- ▶ 12 Volts
- ► PAR36 Lamp Not Included (50W Max.) LED Bulb Compatible
- ▶ Tempered Glass Lens
- ▶ 24" SJT Cord

FINISH



FG5400 Series

PRODUCT FEATURES

- ▶ PBT Composite Injection Molded ▶ 12 Volts
- MR16 5W 3000K (WW) LED Bulb Included (35W Max.)
- ▶ Tempered Glass Lens
- ▶ Adjustable Direction Lamp Bracket Tilts ± 25°
- ▶ 1 Hole on the Bottom with 24" SJT Cord

FINISHES

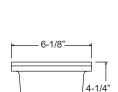


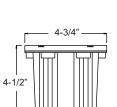


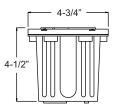
FG5410



FG5412







\$ 150 5510

PRODUCT FEATURES

- ▶ Solid Aluminum
- ▶ 12 Volts
- Silicone Gasket
- MR16 5W 3000K (WW) LED Bulb Included (35W Max.)
- Tempered Glass
- ▶ 30-FT. SJT Power Cord
- ▶ Brass or Stainless Steel Fittings

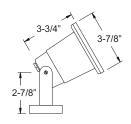
POWDER COATED FINISHES



BK

WH







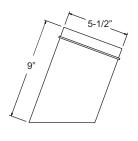
LED 5000K or Halogen bulb available upon request

*S530

PRODUCT FEATURES

- Composite
- ▶ 12 Volts
- ▶ PAR36 Lamp Not Included (50W Max.) LED Bulb Compatible
- ▶ Stainless Steel Components
- ▶ 36" 18/2 SPT1 Wire







S530-COVER Replacement Brass Frame with Glass Lens



Stainless Steel Gimbel Included

5300S

PRODUCT FEATURES

- ▶ Composite
- ▶ 12 Volts
- PAR36 Lamp Not Included (50W Max.) LED Bulb Compatible
 ▶ Reversible PVC Fixture
- ▶ 36" 18/2 SPT1 Wire

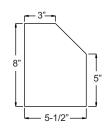


PRODUCT FEATURES

- ▶ Optional Louver for 5300S
- ▶ Bronze Finish









Optional 53L Louver



Shown Installed on 5300S

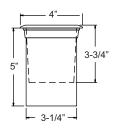
9 5010S

PRODUCT FEATURES

- ▶ 12 Volts
- ▶ MR16 5W 3000K (WW) LED Bulb Included (35W Max.)
- Square Stainless Steel Cover
- on PVC Sleeve
- 24" SJT Cord









PRODUCT FEATURES

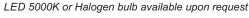
- ▶ 12 Volts
- MR16 5W 3000K (WW) LED Bulb Included (35W Max.)
- ▶ Round Stainless Steel Cover on PVC Sleeve
- ▶ 24" SJT Cord











12V Tree Lights and Bollards 119



PRODUCT FEATURES

- ▶ Cast Alumium
- ▶ 12 Volts
- ▶ Bayonet 3W 3000K (WW) LED Bulb Included (20W Max.)
- ▶ 18" Cable & Chain

POWDER COATED FINISHES

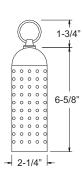














PRODUCT FEATURES

- ▶ Cast Alumium
- ▶ 12 Volts
- MR11 3W 3000K (WW) LED Bulb Included (10W Max.)
- Clear Glass Lens
 GS-85 PVC Spike
- ▶ Silicone Wire Nuts

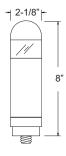
POWDER COATED FINISH











3018

PRODUCT FEATURES

- ▶ Cast Aluminum
- ▶ 12 Volts
- ▶ T15 11W Lamp Included (20W Max.)
- ▶ Frosted Plastic Lens
- GS-85 PVC Spike
- ▶ Silicone Wire Nuts

POWDER COATED FINISH



BK





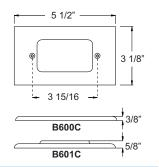




B60 Series


COVER PLATES

- ▶ Solid Brass (AB, NB, AZ, ARB, AG)
- ▶ Powder Coated Galvanized Steel (BR, BK, WH)
- Stainless Steel (SS)
- Silicone Gasket











B600C-AG Aged Green



B600C-ARB Architectural Bronze



B600C-SS Stainless Steel



B600C-WH White

B601C FINISHES





B601C-BK Black



B601C-NB Natural Brass



B601C-BR Bronze

Order housing & coverplate separately



B60H HOUSING

- ▶ Suitable for installation in poured concrete
- ▶ Powder Coated Galvanized Steel
- ► Bayonet 18W Lamp Included (26W Max.)
 ► Use with B600C or B601C Coverplates
- ▶ Easily Accessible Wiring with 1/2 KO
- Adjustable Mounting Flanges



B60H-LED HOUSING

- UL Listed for Damp Location
- ▶ Suitable for installation in poured concrete
- ▶ Powder Coated Galvanized Steel
- ▶ 1.5W Input Power
- ▶ Color Temp: 4700K
- ▶ Use with B600C or B601C Coverplates
- ► Easily Accessible Wiring with 1/2" KO
- ▶ Adjustable Mounting Flanges

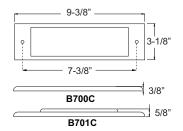




B70 Series

COVER PLATES

- Solid Brass (AB, NB, AZ, ARB, AG)
- ▶ Powder Coated Galvanized Steel (BR, BK, WH)
- Stainless Steel (SS)
- Silicone Gasket













Black

B700C-WH White

Bronze

B701C FINISHES






B701C-AZ Antique Bronze



B701C-AB Antique Brass




B701C-AG Aged Green



B701C-NB Natural Brass

(חַרֱ)

Order housing & coverplate separately



B70H HOUSING

- Suitable for installation in poured concrete
- Powder Coated Galvanized Steel Bayonet 2 X 18W (36W)
- Lamp Included (52W Total Max.)
 Use with B700C or B701C Coverplates
- ▶ Easily Accessible Wiring with 1/2 KO
- Adjustable Mounting Flanges



B70H-LED HOUSING

- UL Listed for Damp Location
- Suitable for installation in poured concrete
- ▶ Powder Coated Galvanized Steel
- ▶ 4W Input Power
- Color Temp: 4700K
- ▶ Use with B700C or B701C Coverplates
- ▶ Easily Accessible Wiring with 1/2 KO
- Adjustable Mounting Flanges

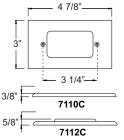


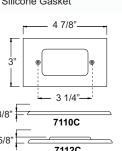


7100 Series

COVER PLATES

- ▶ Solid Brass (AB, AZ, ARB, AG)
- ▶ Powder Coated Galvanized Steel (BR, BK, WH)
- Stainless Steel (SS)
- Silicone Gasket







7110C FINISHES

7112C FINISHES

ARB

SS

AΒ



BR

AG



7110C-BR Bronze

7110C-SS Stainless Steel



7112C-AB **Antique Brass**




7112C-ARB Architectural Bronze



7112C-AG Aged Green

Order housing & coverplate separately



7100H HOUSING

- ▶ 12V
- Suitable for installation in poured concrete
- Powder Coated Cast Aluminum
- ▶ JC Bi-Pin 20W Lamp Included (20W Max.)
- ▶ Use with 7110C, 7112C, 7121C, or 7122C Coverplates



7100H-LED HOUSING

- ▶ 12V
- UL Listed for Damp Location
- ▶ Suitable for installation in poured concrete
- ▶ Powder Coated Cast Aluminum
- ▶ 2W Input Power
- Color Temp: 4700K
- ▶ Use with 7110C, 7112C, 7121C, or 7122C Coverplates



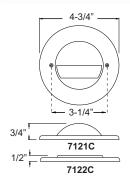




712 Series

COVER PLATES


- Solid Brass (AB, AZ, ARB, AG)
- ▶ Powder Coated Galvanized Steel (BR, BK, WH)
- ▶ Stainless Steel (SS)
- Silicone Gasket



*7121C FINISHES











7121C-AG Aged Green



7122C-AB **Antique Brass**



7121C-WH White




7122C-AZ Antique Bronze



7122C-ARB Architectural **Bronze**

Order housing & coverplate separately



7100H HOUSING

- Suitable for installation in poured concrete
- ▶ Powder Coated Cast Aluminum
- ► JC Bi-Pin 20W Lamp Included (20W Max.)
 ► Use with 7110C, 7112C, 7121C, or 7122C Coverplates



7100H-LED HOUSING

- UL Listed for Damp Location
- > Suitable for installation in poured concrete
- Powder Coated Cast Aluminum
- ▶ 2W Input Power
- Color Temp: 4700K
- ▶ Use with 7110C, 7112C, 7121C, or 7122C Coverplates



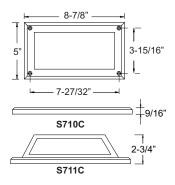


(Îľ)

S710 Series

COVER PLATES

- Powder Coated Cast Aluminum
- ▶ Silicone Gasket





S710C FINISHES







S710C-BR Bronze



S711C FINISHES









Order housing & coverplate separately

S710H-LED HOUSING

- ► 12V (S710H-LED-12V) ► 120V (S710H-LED-120V)
- UL Listed for Damp Location
- ▶ Suitable for installation in poured concrete
- ▶ Powder Coated Cast Aluminum
- ▶ 5.7W Input Power
- Color Temp: 4700K
- ▶ Easily Accessible Wiring with 1/2" KO
- ▶ Use with S710C, S711C or S713C



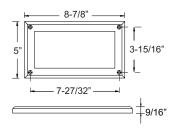




S710 Series

COVER PLATES

- Powder Coated Cast Aluminum
- ▶ Silicone Gasket





S712C FINISHES

S713C FINISHES

вк

WH

BR





S712C-WH

S712C-BK Black




Black



White

S713C-WH White

Order housing & coverplate separately





S712H-LED-12V HOUSING

- ▶ 12V
- ▶ Suitable for installation in poured concrete
- ▶ Powder Coated Cast Aluminum
- ▶ 3.37W Input Power
- Color Temp: 4000K
- ▶ Use with S712C Only

S710H-LED HOUSING

- ▶ 12V (S710H-LED-12V)
- ▶ 120V (S710H-LED-120V)
- UL Listed for Damp Location
- ▶ Suitable for installation in poured concrete
- ▶ Powder Coated Cast Aluminum
- ▶ 5.7W Input Power
- ▶ Color Temp: 4700K
- ▶ Easily Accessible Wiring with 1/2" KO
- Use with S710C, S711C or S713C

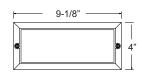




7210 Series

COVER PLATES

- ▶ Powder Coated Cast Aluminum
- ▶ Silicone Gasket





7210C FINISHES









7210C-BR Bronze



7210C-WH White















7212C-BK Black

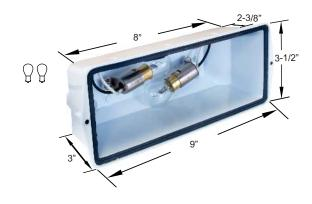


7212C-WH White

Order housing & coverplate separately

7210H HOUSING

- ▶ 12V
- ▶ Suitable for installation in poured concrete
- ▶ Powder Coated Cast Aluminum
- ▶ Bayonet 2 X 18W (36W) Lamp Included
- ▶ Use with 7210C and 7212C Only







Landscape Lighting

SURFACE STEP LIGHTS

PRODUCT FEATURES

- JC Bi-Pin 3W 3000K (WW) LED Bulb Included (20W Max.)

STAINLESS STEEL COATED **CAST BRASS**



SS



SS7011



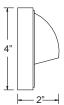
*SS7012



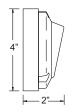
7011 Shown in Black



*7012 Shown in Bronze



7011



7012

POWDER COATED FINISHES

▶ Cast Aluminum



















NB ARB

▶ B7012 only available in ARB Finish





B7011 Shown in Architectural Bronze



*B7012 Shown in Natural Brass



PRODUCT FEATURES

- ▶ Cast Aluminum
- ▶ 12 Volts
- JC Bi-Pin 3W 3000K (WW) LED Bulb Included (20W Max.)
- ▶ Frosted Glass

POWDER COATED FINISHES





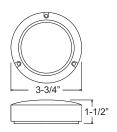




*7050 Shown in Black



*7053 Shown in Bronze







128 | 12V Underwater Lights



PRODUCT FEATURES

- ▶ Solid Brass
- ▶ 12 Volts
- Silicone Gasket
- MR16 5W 3000K (WW) LED Bulb Included (35W Max.)
- ▶ Tempered Glass
- ▶ 30-FT. SJT Power Cord
- ▶ Brass or Stainless Steel Fittings

FINISH





🖁 🛗 *B511

PRODUCT FEATURES

- ▶ Solid Brass
- ▶ 12 Volts
- ▶ Silicone Gasket
- MR16 5W 3000K (WW) LED Bulb Included (35W Max.)
- Tempered Glass
- ▶ 30-FT. SJT Power Cord
- ▶ Brass or Stainless Steel Fittings

FINISH





PRODUCT FEATURES

- ▶ Solid Grade 304 Stainless Steel
- ▶ 12 Volts

Landscape Lighting

- Silicone Gasket
- ▶ MR16 5W 3000K (WW) LED Bulb Included (35W Max.)
- ▶ Tempered Glass
- ▶ 30-FT. SJT Power Cord
- ▶ Stainless Steel Fittings

FINISH



SS



***SS511**

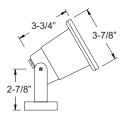
PRODUCT FEATURES

- ▶ Solid Grade 304 Stainless Steel
- ▶ 12 Volts
- Silicone Gasket
- MR16 5W 3000K (WW) LED Bulb Included (35W Max.)
- ▶ Tempered Glass
- ▶ 30-FT. SJT Power Cord
- Stainless Steel Fittings

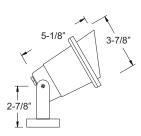
FINISH



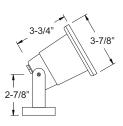




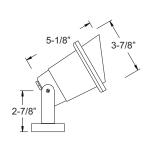














*FG505

PRODUCT FEATURES

- ▶ 12 Volts
- ► Three Underwater Lights Kit ► MR11 20W Lamp Included (20W Max.)
- Tempered Glass
- ▶ 20-FT. SJT Power Cord
- ▶ AC Adapter Included
- ▶ 4 Colored Lenses Per Fixture (Red, Green, Yellow & Blue)
- Brass or Stainless Steel Fittings

FINISH













*SS5550

PRODUCT FEATURES

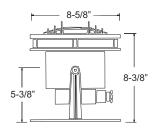
- ▶ Solid Stainless Steel
- ▶ 12 Volts
- Silicone Gasket
- ▶ PAR56 Lamp Not Included (300W Max) LED Bulb Compatible
- ▶ 30-FT SJT Power Cord
- ▶ ABS Plastic Lens Guard

FINISH









5500

PRODUCT FEATURES

- ▶ Solid Brass
- ▶ 12 Volts
- Silicone Gasket
- ▶ PAR36 Lamp Not Included (75W Max) LED Bulb Compatible
- ▶ Tempered Glass
- ▶ 30-FT. SJT Power Cord
- ▶ Brass or Stainless Steel Fittings

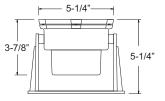
FINISH



NB

Landscape Lighting





*SS5500

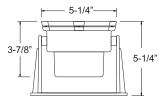
PRODUCT FEATURES

- ▶ Solid Grade 304 Stainless Steel
- ▶ 12 Volts
- ▶ Silicone Gasket
- ▶ PAR36 Lamp Not Included (75W Max) LED Bulb Compatible
- ▶ Tempered Glass
- ▶ 30-FT. SJT Power Cord
- ▶ Brass or Stainless Steel Fittings

FINISH







Low Voltage Transformers 131

Professional Series

PRODUCT FEATURES

- ▶ Primary Voltage: 120 Volts
- Secondary Voltage: 12/13/14/15 Volts
- ► Frequency: 50/60 Hz ► Stainless Steel: SS304 Grade
- ▶ Black: Powder Coated CRCA Steel
- Core Type: E&I
 Insulation Class: H
- ▶ Circuit Breaker Protection

- ➤ Sealed in Epoxy Compound
 ➤ Timer and Photo Cell Ready
 ➤ Add "-TP" to end of item # to order Transformer with Timer & Photocell included

12V~15V Multi-Tap with Plug-In cord

| Transformer Only | Transformer with Timer & Photocell Installed | Finish | Max. Wattage | Dimension (L x W x H) |
|---------------------|--|-----------------|-----------------|---------------------------|
| TRT-75-SS | TRT-75-SS-TP | Stainless Steel | 75W | |
| TRT-75-BK | TRT-75-BK-TP | Black | 75W | |
| TRT-100-SS | TRT-100-SS-TP | Stainless Steel | 100W | |
| TRT-100-BK | TRT-100-BK-TP | Black | 100W | |
| TRT-150-SS | TRT-150-SS-TP | Stainless Steel | 150W | 18.976" x 5.35" x 5.629" |
| TRT-150-BK | TRT-150-BK-TP | Black | 150W | |
| TRT-300-SS | TRT-300-SS-TP | Stainless Steel | 300W | |
| TRT-300-BK | TRT-300-BK-TP | Black | 300W | |
| TRT-600-SS | TRT-600-SS-TP | Stainless Steel | 600W | |
| TRT-600-BK | TRT-600-BK-TP | Black | 600W | 10.055" 0.100" 5.005" |
| TRT-900-SS | TRT-900-SS-TP | Stainless Steel | 900W | 19.055" x 6.496" x 5.905" |
| TRT-900-BK | TRT-900-BK-TP | Black | 900W | |



Shown in Stainless Steel



Shown in Stainless Steel w/ Cover



Shown in Black



Shown in Black

Transformer Accessories

| Cat. No. | Description | Specs |
|----------|-------------------------------|--|
| PC-1ST | Plug-In Swivel-Type Photocell | 1200W Tungsten/1000VA Ballast, 1.5VA, 10~20 Lx On/30~60 Lx Off |
| TR-3HT | Plug-In 24-HR Timer | 125VAC, 60HZ, 15A, 1750W 24HR 3 On/Off Settings |







132 | 12V Light Bulbs

| Cat. No. | Description | Voltage | Wattage | Base | Life (Hrs.) | Std. Pkg. |
|-----------------|---|---------|---------|----------------|----------------|--------------|
| LJC-3W-WW | LED-JC Bi-Pin, WW(3000K) | 12V | 3W | G4 | 25000 | 1 |
| LJC-3W-CW | LED-JC Bi-Pin, CW(4100K) | 12V | 3W | G4 | 25000 | 1 |
| *LJC-WW | LED-JC Bi-Pin, WW(3000K) | 12V | 1.7W | G4 | 30000 | 1 |
| *LJC-CW | LED-JC Bi-Pin, CW(4100K) | 12V | 1.7W | G4 | 30000 | 1 |
| LBAY-3W-WW NEW | LED-Bayonet, WW(3000K) | 12V | 3W | BA15S | 25000 | 1 |
| *LBAY-CW | LED-Bayonet, CW(4100K) | 12V | 1.1W | BA15S | 30000 | 1 |
| LMR16-5W-D-WW | LED MR16 Dimm. bulb, 36° Flood, WW(3000K) | 12V | 5W | GU5.3 | 25000 | 10 |
| LMR16-5W-D-CW | LED MR16 Dimm. bulb, 36° Flood, CW(5000K) | 12V | 5W | GU5.3 | 25000 | 10 |
| LMR11-3W-WW | LED MR11 Bulb, 38° Beam Angle, WW (3000K) | 12V | 3W | GU4 | 25000 | 1 |
| LMR11-3W-CW NEW | LED MR11 Bulb, 38° Beam Angle, CW (4100K) | 12V | 3W | GU4 | 25000 | 1 |
| 1141 | Incandescent AutoLamp | 12V | 18W | BA15s | 1000 | 20 |
| *1156 | Incandescent AutoLamp | 12V | 26W | BA15s | 1000 | 20 |
| *10MR8 | MR8 Halogen, 21° Beam Angle | 12V | 10W | GZ4 | 1000 | 20 |
| *20MR8 | MR8 Halogen, 21° Beam Angle | 12V | 20W | GZ4 | 1000 | 20 |
| BAB/OS | MR16 Halogen, 38° Beam Angle | 12V | 20W | GU5.3 | 2000 | 10 |
| BAB/OSL | MR16 Halogen, 38° Flood, with Clear Lens | 12V | 20W | GU5.3 | 2000 | 10 |
| EXN/OSL | MR16 Halogen, 38° Flood, with Clear Lens | 12V | 50W | GU5.3 | 2000 | 10 |
| *EXN-BU | MR16 Halogen, 40° Flood-Blue | 12V | 50W | GU5.3 | 2000 | 10 |
| *EXN-GN | MR16 Halogen, 40° Flood-Green | 12V | 50W | GU5.3 | 2000 | 10 |
| *EXN-YE | MR16 Halogen, 40° Flood-Yellow | 12V | 50W | GU5.3 | 2000 | 10 |
| EXT/GE | MR16 Halogen, 12° Narrow Spot | 12V | 50W | GU5.3 | 2000 | 10 |
| FMW/OS | MR16 Halogen, 36° Flood | 12V | 35W | GU5.3 | 2000 | 10 |
| FMW/OSL | MR16 Halogen, 36° Flood, with Clear Lens | 12V | 35W | GU5.3 | 2000 | 10 |
| FTD | MR11 Halogen, 30° Flood | 12V | 20W | GZ4 | 1500 | 10 |
| FTH | MR11 Halogen, 30° Flood | 12V | 35W | GZ4 | 1500 | 10 |
| JC-10 | JC Halogen | 12V | 10W | G4 | 1500 | 20 |
| JC-20/OS | JC Halogen | 12V | 20W | G4 | 2000 | 20 |
| JC-35/OS | JC Halogen | 12V | 35W | GY6.35 | 2000 | 20 |
| JC-50/OS | JC Halogen | 12V | 50W | GY6.35 | 2000 | 20 |
| *PAR36/CAP/50FL | PAR36, 36° Flood | 12V | 50W | Screw Terminal | 3500 | 10 |
| *PAR36/CAP/50SP | PAR36, 8° Narrow Spot | 12V | 50W | Screw Terminal | 3500 | 10 |
| *PAR56/300WFL | PAR56, 40 Wide Flood | 12V | 300W | Screw Terminal | 2000 | 10 |



































JC-10 JC-20/OS JC-35/OS JC-50/OS







GS-85

PRODUCT FEATURES

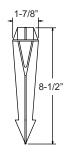
▶ 8-1/2" Professional PVC Spike ▶ 1/2" Thread

COLOR









GS-10 Super Spike

PRODUCT FEATURES

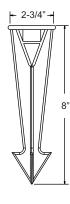
▶ 8" Heavy Duty PVC Spike ▶ 1/2" Thread

COLOR









50PK

PRODUCT FEATURES

- ▶ 13-1/2" Optional Slip-On PVC Kit ▶ Outside Diameter: 3-1/4" ▶ Inner Diameter: 2-7/8"

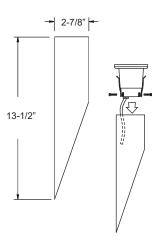
- ▶ Schedule 80
- ▶ Stainless Steel Mounting Brackets and Hardware Included

COLOR



BR







PP2

PRODUCT FEATURES

- ▶ PVC Post
- ▶ Outside Diameter: 2-3/8"
- ▶ Height: 15-1/2"
- ▶ Schedule 80
- ▶ PVC Cap With 1/2" NPT Hub
- ▶ Stabilizing PVC Fins Included

FINISHES







PPCA

PRODUCT FEATURES

- ▶ Optional 2" Dia. Cast Aluminum Cap
- ▶ Use with PP2
- Includes Set Screws & Bare Copper Ground Wire

FINISHES





PP2A

PRODUCT FEATURES

- ▶ PVC Post with
- **Cast Aluminum Cap** Diameter: 2"
- ▶ Outside Diameter: 2-3/8"
- ▶ Height: 15-1/2"
- ▶ Schedule 80
- ▶ PVC Cap With 1/2" NPT Hub
- Stabilizing PVC Fins Included

FINISHES







вк

PP250

PRODUCT FEATURES

- ▶ PVC Post with
- ▶ Diameter: 2-1/2"
- Outside Diameter: 2-7/8"
- ▶ Height: 18-1/2"
- ▶ Schedule 80
- ▶ PVC Cap With 1/2" NPT Hub
- ▶ Stabilizing PVC Fins Included

FINISHES



вк

PP250-CAP

PRODUCT FEATURES

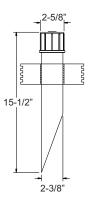
- ▶ Replacement Cap for PP250 PVC Cap With 1/2" NPT Hub
- Brass Bushing

FINISHES



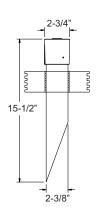
вк



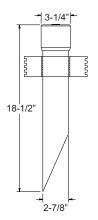















PP250-CAP



136 Low Voltage Accessories

| Cat. No. | Description | Colors Available | Std. Pkg. |
|-------------|---|--------------------|--------------|
| CO-1 | Rectangle MR16 Socket with 10" Lead | White | 10 |
| CO-2 | Round MR16 Socket with 10" Lead | White | 10 |
| SWN-BK | Silicone Wire Nut | Black | 2 |
| CO-3T | 12V Rectangular Snap Connector for LVC Main 10/2, 12/2, or 14/2 to 16/2, 18/2 | Black | 10 |
| CO-4 | 12V Screw-in Connector for LVC Main 10/2, 12/2, 14/2, 16/2, or 18/2 | Black | 10 |
| RN-50-C | 1/2" Galvanized Close Nipple | Natural | 10 |
| A121 | 90° Adapter, Cast Aluminum | BK, BR, GN, VG, WH | 10 |
| BPS04 | Brass Path Light Stem Support | Brass | 1 |
| BASE-R | Round Surface-Mount Bracket 1/2" Female, Cast Aluminum | BK, BR, GN, VG, WH | 10 |
| *BASE-SB | Round Surface-Mount Bracket 1/2" Female, Solid Brass | AB, AG | 10 |
| TB-LV | Tree-Hugger Canopy, Low-Voltage | BR, GN, VG, WH | 1 |
| PG-2-F | 2-Tier Pagoda Replacement Jar | Frosted | 1 |
| PG-3 | 3-Tier Pagoda Replacement Jar | Clear | 1 |
| PG-3-F | 3-Tier Pagoda Replacement Jar | Frosted | 1 |
| PG-4 | 4-Tier Pagoda Replacement Jar | Clear | 1 |
| PG-4-F | 4-Tier Pagoda Replacement Jar | Frosted | 1 |
| EW-4 | 4" Extension Wand with Coupling, Cast Aluminum, Powder Coat Finish | BK, BR, GN, VG | 10 |
| EW-8 | 8" Extension Wand with Coupling, Cast Aluminum, Powder Coat Finish | BK, BR, GN, VG | 10 |
| EW-13 | 13" Extension Wand with Coupling, Cast Aluminum, Powder Coat Finish | BK, BR, GN, VG | 10 |
| EW-18 | 18" Extension Wand with Coupling, Cast Aluminum, Powder Coat Finish | BK, BR, GN, VG | 10 |
| EW-25 | 25" Extension Wand with Coupling, Cast Aluminum, Powder Coat Finish | BK, BR, GN, VG, WH | 10 |
| RS-9 | 9" Tree Hugger Rubber Strap, Expandable to Twice its Length | ВК | 1 |
| RS-15 | 15" Tree Hugger Rubber Strap, Expandable to Twice its Length | ВК | 1 |
| RS-22 | 22" Tree Hugger Rubber Strap, Expandable to Twice its Length | вк | 1 |
| RS-31 | 31" Tree Hugger Rubber Strap, Expandable to Twice its Length | вк | 1 |
| LVC-8 | 8/2 Low-Voltage Direct Burial Cable | вк | 500(ft.) |
| LVC-10 | 10/2 Low-Voltage Direct Burial Cable | вк | 500(ft.) |
| LVC-12 | 12/2 Low-Voltage Direct Burial Cable | ВК | 500(ft.) |
| LVC-14 | 14/2 Low-Voltage Direct Burial Cable | ВК | 500(ft.) |
| LVC-16 | 16/2 Low-Voltage Direct Burial Cable | ВК | 500(ft.) |





















CO-4

RN-50-C

A121

BPS04

BASE-R









PG-2-F PG-3-F PG-4-F



PG-3 PG-4

EW-4 EW-8 EW-13 EW-18 EW-25

RS-9 RS-15 RS-22 RS-31





2033

PRODUCT FEATURES

- ▶ 120 Volts
- ➤ Medium Base E26 Socket Lamp Not Included (60W Max.) LED Bulb Compatible
- Cast Aluminum
- ▶ 3-Tier
- Frosted Glass Lens Standard, Clear by Request

POWDER COATED FINISHES







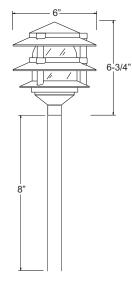






Replacement Glass (PG-3 & PG-3-F) available on Page 136





2044

PRODUCT FEATURES

- ▶ 120 Volts
- ▶ Medium Base E26 Socket Lamp Not Included (60W Max.) LED Bulb Compatible
- Cast Aluminum
- ▶ 4-Tier
- ▶ Frosted Glass Lens Standard, Clear by Request

POWDER COATED FINISHES









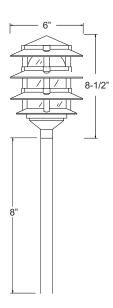


Also Available in 12 Volts: 2040 on Page I9

Replacement Glass (PG-4 & PG-4-F) available on Page I36









120V Flood Lights | **139**

*HL31-COP

PRODUCT FEATURES

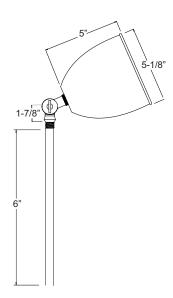
- Solid Copper Polished120 VoltsPAR30 Lamp Not Included (75W Max.) LED Bulb Compatible

FINISH









*HL31-ARB

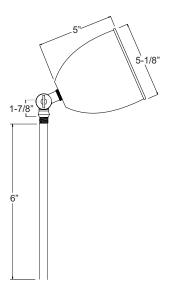
PRODUCT FEATURES

- ▶ Solid Brass
- ▶ 120 Volts
- PAR30 Lamp
 Not Included (75W Max.)
 LED Bulb Compatible

FINISH









LH150-SG

PRODUCT FEATURES

- ► Cast Aluminum
- ▶ 120 Volts
- ▶ Black Silicon Gasket Seals Lamp
- PAR38 Lamp Not Included (90W Max.) LED Bulb Compatible
- Premium Lamp Holder

POWDER COATED FINISHES



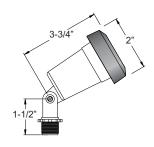












FGHL20

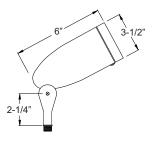
PRODUCT FEATURES

- Composite
- ▶ 120 Volts
- PAR20 Lamp Not Included (50W) Max.) LED Bulb Compatible
- Convex Acrylic Lens
- O-Ring Silicone Gasket

FINISH







*HL20S

PRODUCT FEATURES

- Cast Aluminum
- ▶ 120 Volts
- ▶ PAR20 Lamp Not Included (50W Max.) LED Bulb Compatible
- Tempered Glass Lens
- ▶ O-Ring Silicone Gasket

POWDER COATED FINISHES





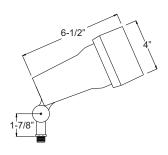




WH



Shown In Green



FGHL38

PRODUCT FEATURES

- Composite
- ▶ 120 Volts
- ▶ PAR38 Lamp Not Included (90W Max.) LED Bulb Compatible
- ► Tempered Glass Lens
- O-Ring Silicone Gasket

FINISH

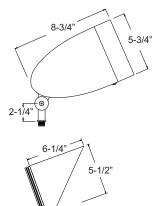








FG38V Optional Glare Shield for FGHL38









£ 3/4'

120V

5200 Series

PRODUCT FEATURES

- Cast Aluminum
- PAR38 Lamp Not Included (75W Max.) LED Bulb Compatible
- Tempered Glass Lens
- ▶ 3 Holes on the Bottom: 1-SJT Cord, 1-Plug and 1-Blank
- ▶ 24" SJT Cord

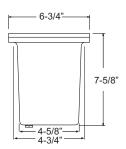
POWDER COATED FINISHES











FG5200 Series

PRODUCT FEATURES

- Fiberglass
- ▶ PAR38 Lamp Not Included (75W Max.) LED Bulb Compatible
- ▶ Tempered Glass Lens
- ▶ 3 Holes on the Bottom:
- 1-SJT Cord, 1-Plug and 1-Blank
- Corrosion Resistant

POWDER COATED FINISHES



вк





FG5210



FG5213







COVER PLATES

S710 Series

PRODUCT FEATURES

- Cast Aluminum
- Frosted Glass Lens
- ▶ Silicone Gasket Included

POWDER COATED FINISHES

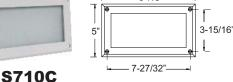




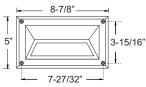




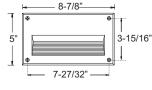




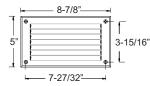












Only Use with S710H-E26

ORDERING GUIDE SAMPLE

Housing: S710H-E26 Coverplate Config.: S713C-BK Order housing & coverplate separately

HOUSING OPTIONS (120V)

S710H-E26

PRODUCT FEATURES

- ▶ Powder Coated Cast Aluminum
- ▶120 Volts
- ▶ T-10 Lamp Not Included (40W Max.)
- Medium Base Socket
- ▶ Use with S710C, S711C, S712C or S713C Coverplates

S710H-LED-120V

PRODUCT FEATURES

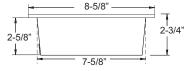
- ▶ Powder Coated Cast Aluminum
- ▶ 120 Volts
- ▶ 5.70W Input Power
- ▶ Color Temperature: 4000K
- ▶ Use with S710C, S711C or S713C Coverplates

Also Available in 12 Volts: S710H-LED-12V on Page I25













120V Vapor-Proof Fixtures 143

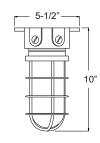
150 Watt Small Jar

PRODUCT FEATURES

- ▶ Die Cast Aluminum with Die Cast Guard
- ➤ Silicone Gasket
 ➤ Medium Base E26 Socket Lamp Not Included (150W Max.) LED Bulb Compatible
- ▶ 1/2" NPS Hub Size
- ▶ Clear Glass Jar

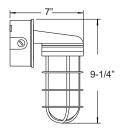













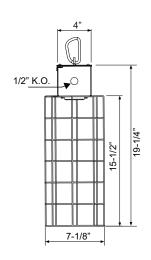






- Rugged steel construction
- ▶ 120~277 Volts
- ▶ E39 Mogul Base
- Stainless steel snap hook easily attaches fixture to any structural member
- Welded steel cage and Snap-On Shatter Guard ensures maximum workplace safety
- ▶ 6 ft., 3-prong male plug
- ▶ 6 in., 3-prong female plug
- Orange Powder Coating for high visibility





CTL AND LAMP ASSEMBLY

| Cat. No. | Lamp | Wattage | Color Temp. | Lumens | Life Hours |
|----------|---------|---------|-------------|-----------|------------|
| CTL-105 | 105 CFL | 105W | 6400K | 5,250 lm | 10,000 hrs |
| CTL-200 | 200 CFL | 200W | 6400K | 10,000 lm | 10,000 hrs |







CTL-200



Visit pg. H10 for LED Temp. Lighting

LAMPS ONLY

| Cat. No. | Wattage | Color Temp. | Lumens | Life Hours |
|--------------|-------------|-------------|-----------|------------|
| CFL-105W | 105W | 6400K | 5,250 lm | 10,000 hrs |
| CFL-200W | 200W | 6400K | 10,000 lm | 10,000 hrs |
| CFL-200W-277 | 200W (277V) | 6400K | 10,000 lm | 10,000 hrs |

COMPACT FLUORESCENT



CFL-105W



CFL-200W



CFL-200W-277



H.I.D. Lighting



120V Temporary Lighting 145

* HHB1-MH400-PS (Pulse Start)

BALLAST

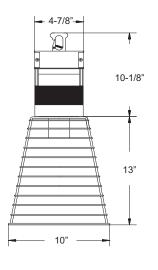
▶ 120/208/240/277V Quad CWA

▶ Mogul Base 400W Metal Halide Lamp Included, 33100 Lumens, 82 CRI Color Rendition

PRODUCT FEATURES

- Cast Aluminum Construction
- ▶ High-Bay Light with Wire Guard
- ▶ Chrome Steel Wire Guard Protects Bulb
- Hook Included







TEMP LIGHT ACCESSORIES

| Cat. No. | Description |
|----------|-------------------------|
| HHB1-WG | Chrome Steel Wire Guard |
| HHB1-WG2 | Chrome Steel Wire Guard |







HHB1-WG2

HIGH/LOW BAY ACCESSORIES

| Cat. No. | Description |
|-------------|--|
| SCS-75 | Swivel Cover for Square Box, 3/4" Hub with 1/2" Reducing Bushing |
| SCR-75 | Swivel Cover for Round Box, 3/4" Hub with 1/2" Reducing Bushing |
| HHB2-CH | 3/4" Cast Hook |



SCS-75



SCR-75



HHB2-CH





146 Easy Access Lighting Box

EASY ACCESS LIGHTING BOX 2-1/8" DEEP 30.3 Cu. In.

PRODUCT FEATURES

- ▶ Fast and efficient installations
- Sliding cover plate for one person installations
- Swivel reduces damage to hanging fixtures when struck
- ► Complies with NEC 314.27 (A)(D) for up to 90 lbs. of fixture load









Dimensions Knockouts Cat. No. Description (W x H) **Bottom** Std. Pkg. Sides **EALBS** Easy Access Lighting Box with Sliding Swivel 4" X 4" 4 - CKO 3 - 1/2", 1 - 3/4" 10

Only box UL-Listed for up to 90lbs of fixture load!







Fits 3/4" conduit


BOTTOM TABS For sliding cover plates

DETACHABLE SWIVEL COVER PLATE SIDES 20° Swivel Angle

For easy wiring

50% LABOR SAVINGS







TRADITIONAL METHOD

Requires two installers

Cat. No.

CLCSL-50

CLCSL-75

WITH ORBIT'S EALBS

Install Swivel Plate on lighting fixture and slide it into the box. One installer completes wiring while fixture hangs

Trade Size

1/2

3/4"

CONDUIT LOCKING CONNECTOR

PRODUCT FEATURES

- Steel
- ▶ Fits 4", 4-11/16" sq. and 4O boxes as well as Orbit's patented EALBS
- Hooks prevent rotation of fixtures such as security cameras and emergency lighting
- ▶ Holes allow for branch line restraints
- Includes set-screw and locknut
- Can replace Rigid Threaded Conduit Fittings









CLCSL



1/2" Conduit Locking Connector with Seismic Wire Holes

3/4" Conduit Locking Connector with Seismic Wire Holes

Locknut Included



Before Installation



Std. Pkg.

10

10

Mst. Ctn.

100

100

After Installation Prevents Rotation





120V Light Bulbs | 147

| Cat. No. | Description | Voltage | Wattage | Base | Life (Hrs.) | Std. Pkg. |
|--------------------|--|-----------|---------|---------|----------------|--------------|
| 100T4 | Halogen Lamp | 120V | 100W | G8 | 12000 | 10 |
| JC-20-120V | JC Halogen | 120V | 20W | GY6.35 | 1500 | 20 |
| 50JDR16 | JDR16 Halogen, 40° Flood | 120V | 50W | E26 | 2000 | 10 |
| 40T10 | Medium Base Lamp for Step Lights | 120V | 40W | E26 | 1000 | 10 |
| PLQ9-41K | Compact Quad Fluorescent, 4100K | 120V | 9W | G23.2 | 10000 | 20 |
| PLQ13-41K | Compact Quad Fluorescent, 4100K | 120V | 13W | G23.2 | 10000 | 10 |
| PL13-41K | Compact Fluorescent, 4100K | 120V | 13W | GX23 | 12000 | 10 |
| MH70/PAR38/FL/4K | Metal Halide PAR38 Lamp | 120V~277V | 70W | E26 | 10000 | 1 |
| MV160/R40/FL/4K | R40 Mercury Vapor, Self-Ballast, Flood 4K | 120V | 160W | E26 | 10000 | 6 |
| *LMR16-3W-EB-WW | LED MR16 Edison Base Bulb, WW (3000K) | 120V | 3W | E26/E27 | 50000 | 10 |
| LA19-8W-D-WW | LED A19 Edison Base Dimm. Bulb, WW (3000K) | 120V | 8W | E26/E27 | 50000 | 24 |
| LA19-8W-D-CW | LED A19 Edison Base Dimm. Bulb, CW (4700K) | 120V | 8W | E26/E27 | 50000 | 24 |
| LPAR20-8W-D-WW | LED PAR20 Edison Base Dimm. Bulb WW (3000K) | 120V | 8W | E26/E27 | 50000 | 24 |
| LPAR20-8W-D-CW | LED PAR20 Edison Base Dimm. Bulb, CW (4700K) | 120V | 8W | E26/E27 | 50000 | 24 |
| LPAR30-12W-D-WW | LED PAR30 Edison Base Dimm. Bulb, WW (3000K) | 120V | 12W | E26/E27 | 50000 | 24 |
| LPAR30-12W-D-CW | LED PAR30 Edison Base Dimm. Bulb, CW (4700K) | 120V | 12W | E26/E27 | 50000 | 24 |
| LPAR38-16W-D-WW | LED PAR38 Edison Base Dimm. Bulb, WW (3000K) | 120V | 16W | E26/E27 | 50000 | 24 |
| LPAR38-16W-D-CW | LED PAR38 Edison Base Dimm. Bulb, CW (4700K) | 120V | 16W | E26/E27 | 50000 | 24 |
| LPAR38-15W-D-WW-OD | LED PAR38 Edison Base Dimm. Bulb, WW (3000K), Outdoo | or 120V | 15W | E26/E27 | 25000 | 1 |
| LPAR38-15W-D-CW-OD | LED PAR38 Edison Base Dimm. Bulb, CW (5000K), Outdoo | or 120V | 15W | E26/E27 | 25000 | 1 |



